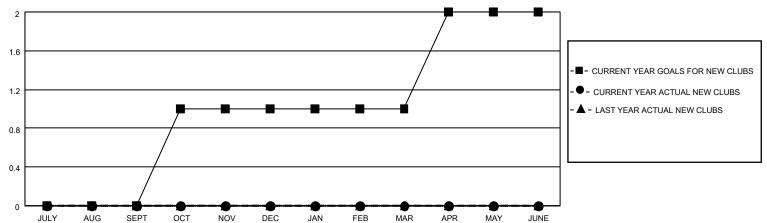
## MONTHLY MEMBERSHIP PROGRESS REPORT

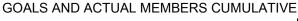
## **LOCATION WASHINGTON**

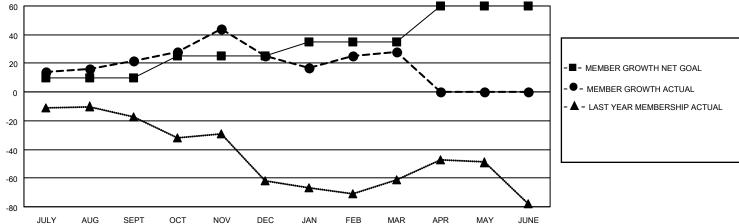
## District 19 G

Clubs RESULTS FOR 2021-2022				Members  RESULTS FOR 2021-2022			
JULY/AUG/SEPT	0	0	1	JULY/AUG/SEPT	10	49	22
OCT/NOV/DEC	1	0	0	OCT/NOV/DEC	15	59	53
JAN/FEB/MAR	0	0	0	JAN/FEB/MAR	10	38	30
APR/MAY/JUNE	1	0	0	APR/MAY/JUNE	25	0	0

## GOALS AND ACTUAL NEW CLUBS CUMULATIVE







DROPPED CLUBS: 1		25 CLUBS OF 39 ADDED 1 OR MORE NEW MEMBERS	GENDER DISTRIBUTION		
		WORE NEW WEINBERS	MALE	737 (60.96%)	
			FEMALE 472 (39.04%)		
DROPPED MEMBERS			NON BINARY	0 (0.00%)	
			PREFER NOT TO ANSWER 0 (0.00%)		
DECEASED	22			,	
CLUB CANCELLED	0	CLICK HERE FOR CUMULATIVE	TOTAL FAMILY UNIT MEMBERS	305	
OTHER	83	MEMBERSHIP DATA			
TOTAL	105		FAMILY MEMBERS PAYING HAI	LF DUES 156	

Results as of: 3/31/2022